

Available online at www.sciencedirect.com



JOURNAL OF RARE EARTHS

www.re-journal.com/en/

JOURNAL OF RARE EARTHS, Vol. 27, No. 3, Jun. 2009, p. 486

# Effect of humidity on microstructure and properties of YBCO film prepared by TFA-MOD method

WANG Lianhong (王连红)<sup>1,2</sup>, LI Tao (李 弢)<sup>2</sup>, GU Hongwei (古宏伟)<sup>2</sup>

(1. The Key Laboratory of High Temperature Gas Dynamics, Institute of Mechanics, Chinese Academy of Sciences, Beijing 100190, China; 2. Superconducting Materials Research Center, General Research Institute for Non-ferrous Metals, Beijing 100088, China)

Received 16 December 2008; revised 14 February 2009

**Abstract:** Epitaxial YBCO superconducting films were deposited on the single crystal LaAlO<sub>3</sub> (001) substrate by metal organic deposition method. All YBCO films were fired at 820 °C in humidity range of 2.6%–19.7% atmosphere. Microstructure of YBCO thin films was analyzed by means of X-ray diffraction (XRD) and scanning electron microscopy (SEM). Superconducting properties of YBCO films were measured by four-probe method. XRD results showed that the second phase (such as BaF<sub>2</sub>) and a-axis-oriented grains existed in the films prepared at 2.6% humidity condition; a-axis-oriented grains increased in the film prepared at higher than 4.2% humidity condition; almost pure c-axias-oriented grains existed in the films fired at 4.2% humidity condition. Morphologies of the YBCO films showed that all films had a smooth and crack-free surface. YBCO film prepared at 4.2% humidity condition showed  $J_c$  value of 3.3 MA/cm<sup>2</sup> at 77 K in self-field.

Keywords: YBCO; TFA-MOD; coated conductor; superconductivity; rare earths

YBa<sub>2</sub>Cu<sub>3</sub>O<sub>7-x</sub> (YBCO) coated conductor has more advantages in mechanical strength, critical current density  $(J_c)$ under magnetic fields and losses in AC applications than those of Bi<sub>2</sub>Sr<sub>2</sub>Ca<sub>2</sub>Cu<sub>3</sub>O<sub>y</sub> (Bi2223). So YBCO coated films have been considered to be candidate materials for second-generation superconducting tapes. YBCO film can be prepared using various methods such as magnetron sputtering, vacuum evaporation, chemical vapor deposition (CVD), liquid phase epitaxy (LPE), pulsed laser deposition (PLD) and metal organic deposition (MOD). Among these methods, MOD process using trifluoroacetic acid (TFA) has several advantages, including precise controllability of metal content, wide range of coating materials that can be used, and low cost of the process because it does not require vacuum equipment. So, TFA-MOD method is considered to be one of the most promising methods<sup>[1-5]</sup>. The critical current of YBCO films depends on the formability of YBCO phase, existence of second phases, texture, grain connectivity, and film thickness, etc. Since fluoride could react with water vapor in the firing process, humidity (the partial pressure of water vapor in firing process) was indispensable to form strongly oriented YBCO grains in the firing process. Seok Hern Jang et al. [6] studied YBCO films fired at 775 °C in the 0%-20% humidified Ar gas mixed with 1000 ppm oxygen. They found that the optimum humidity in the firing process at

775 °C was 12.1%-20%. T. Araki et al.<sup>[7]</sup> also studied YBCO films fired at 800 °C in the 0%-20% humidified Ar gas mixed with 1000 ppm oxygen, they found films fired at 4.2% humidified atmosphere was the best and films fired with >4.2% humidity condition did not show obvious degradation compared with films fired with 4.2% humidified atmosphere. However, effects of the humidity during heat treatment on microstructures and the critical properties have not been systematically studied in humidified  $N_2$  gas mixed with  $O_2$ .

In our study, to reduce cost the common industrial  $N_2$  gas mixed with 5vol.%  $O_2$  was used as inlet gas and non-vacuum equipment for industrial preparation of YBCO. The firing temperature was 820 °C in our previous work<sup>[8]</sup>. The films were fired in atmospheres containing various levels of humidity to evaluate variation in microstructures and superconducting properties with humidity.

## 1 Experimental

The TFA precursor solution for fabricating the YBCO films was prepared by dissolving Y-, Ba-, and Cu-acetates in TFA with molar ratios of Y:Ba:Cu=1:2:3 and refluxing the mixture at 70 °C for 4 h. The solution was then dried in an oven to evaporate TFA and residual acetic acids, resulting in

Foundation item: Project supported by the National 863 Program of Ministry of Science and Technology of China (2007AA03Z216)

Corresponding author: WANG Lianhong (E-mail: <a href="wlh-116@126.com">wlh-116@126.com</a>; Tel.: +86-10-82241253)

**DOI:** 10.1016/S1002-0721(08)60274-4

a blue-colored solid residue, which dissolved readily in methanol with a total metal ions concentration of 1.5 mol/L.

The solution was deposited on LaAlO<sub>3</sub> substrates (10 mm× 10 mm) by spin coating method at 3000 r/min for 1 min. The coated films were subjected to two stages of heat treatments, which include lower temperature calcination and high temperature crystallization. The calcining process was performed at 400 °C for 8 h in a flowing 4.2% humidified oxygen atmosphere. The calcined films were fired at 820 °C for 1 h 30 min in 2.6%-19.7% humidified N2 gas mixed with 5vol.% O<sub>2</sub> (hereafter, referred to as 2.6%, 4.2%, 5.6%, 7.3% and 19.7% humidity). The fired films were then heat treated at 450 °C for 1 h in dry oxygen (oxygen heat treatment) to optimize the oxygen content in YBCO. In this experiment, the gases used were industrial N2 and O2, and their purity was 98% and 99%, respectively. For convenience, hereafter samples fired at 2.6%, 4.2%, 5.6%, 7.3% and 19.7% humidity were referred as S1, S2, S3, S4, and S5, respectively.

The YBCO films were studied by X-ray diffraction (XRD) and scanning electron microscope (SEM) to evaluate phase identification and surface microstructure. The critical current ( $J_c$ ) measurement and  $T_c$  were carried out by four-probe method to evaluate superconducting properties.

## 2 Results and discussion

Fig.1 shows XRD patterns of S1, S2, S3, S4, and S5. Fig.1(b) is partially magnified image of Fig.1(a). The figures show that the YBCO (00l) plane is parallel to the surface in all films which indicate well-developed *c*-axis orientation. Second phases such as BaF<sub>2</sub>, Y<sub>2</sub>Cu<sub>2</sub>O<sub>5</sub> and CuO appear in S1 and almost pure YBCO phase is observed in S2, S3, S4, and S5. However, YBCO (200) exist in the films except sample S2. The existence of YBCO (200) means that there are a-axial oriented grains in the films. Smith et al.<sup>[9]</sup> considered that the

overall reaction for the formation of YBCO phase in firing process can be expressed as follows:

 $0.5Y_2Cu_2O_5 + 2BaF_2 + 2CuO + 2H_2O \longrightarrow YBa_2Cu_3O_{7-x} + 4Hf(g)$  (1)

According to the law of mass action, the higher humidity (i.e., higher partial pressure of  $H_2O$ ) enhances the driving force of the reaction and promotes the nucleation of YBCO. Therefore, low humidity might results in incompleted formation of YBCO during the firing process causing BaF<sub>2</sub>,  $Y_2Cu_2O_5$  and CuO remained in the films in sample S1. The higher humidity may cause fast reaction and confused growth of YBCO. For samples S1, S3, S4 and S5, there are YBCO (200) in the films. For sample S2, the YBCO (001) peak is stronger and no (200) peak and second phase exist, indicating that its crystallization integrality is the best among all the as-prepared samples.

Analysis of (103) and (005) pole figures was conducted to evaluate the texture of the films, as shown in Fig.2. Fig.2(a) shows the pole-figure of sample S1. The figure shows that the major texture is biaxial, and other minor texture components are also present. The presence of these minor components may result from the formation of BaF2 and other phases. The remaining phase such as BaF2 may have an adverse effect on the texturing of YBCO films. From the pole figures, we discovered that a sharp and strong biaxial texture was formed without minor texture components and their poles were symmetric for samples S2, S3, and S4. It indicates that pure YBCO without second phases resulted in stronger texture. On the other hand, minor texture components reappears in sample S5. The reason for this might be that there were pores and a-axial oriented grains in sample S5. It can be explained in detail in the discussion of the SEM observations below. Full width at half maximum (FWHM) of the out-of-plane texture was 1.328°, 0.829°, 1.116°, 1.132°, 1.306°, respectively. Therefore, the degree of texture was the best in sample S2 and the degree of texture did not vary significantly in the samples S3 and S4.

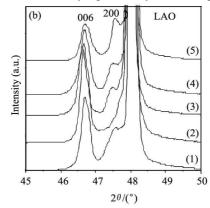


Fig.1 (a) XRD patterns of YBCO films fired at 820 °C in 2.6%–19.7% humidified  $N_2$  gas mixed with 5vol.%  $O_2$  and (b) Partially magnified image of Fig.1(a)

(1) 2.6%; (2) 4.2%; (3) 5.6%; (4) 7.3%; (5) 19.7%

Fig.3 shows surface morphologies of the YBCO films. It shows that all the films have a crack-free surface and are formed mainly by *c*-axis-oriented grains, i.e., grains in which the *c*-axis of the lattice is normal to the substrate. On the other hand, the surface morphology changes with humidity. There are a few *a*-axial-oriented grains in the films except sample S2, which is consistent with the results of XRD. For sample S1, the YBCO grains were very fine and contained big irregular particles. These particles were characterized by EDX to be CuO. For samples S2 and S3, the YBCO grains grew further and the film became denser.

Some of big particles were characterized by EDX as YBCO in samples S2 and S3. On the other hand, similar microstructures including more pores and bigger size grains were observed for samples S4 and S5. Pores and *a*-axial-oriented grains have a negative effect to the texture of films, and that's why the minor texture components reappeared in pole figure of sample S5. Low humidity at 2.6% involves low conversion rates and not enough HF release; this might cause incompleted reaction or disorder (such as *a*-axial-oriented grains and pores)<sup>[10]</sup>. On the contrary, for samples S4 and S5, high conversion rates of reaction (1) was obtained

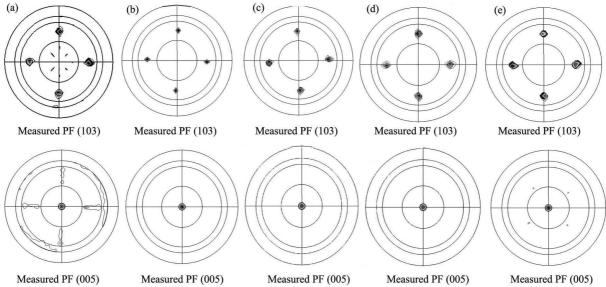


Fig.2 (103) and (005) pole figures of the films fired at 820  $^{\circ}$ C in 2.6% (a), 4.2% (b), 5.6% (c), 7.3 % (d), and 19.7% (e) humidified N<sub>2</sub> gas mixed with 5vol.% oxygen




Fig.3 SEM images of YBCO films fired at 820 °C in 2.6% (a), 4.2% (b), 5.6% (c), 7.3% (d), and 19.7% (e) humidified  $N_2$  gas mixed with 5vol.% oxygen

and resulted in distorted growth front producing disordered growth, i.e., when some a-axial-oriented grains nucleated in the film, there is not enough neighbouring c-axial-oriented grains to fill the gap between a-axial nucleation centers, and thus pores are formed.

Fig.4 shows the  $T_c$  and  $J_c$  values of samples S1-S5. With increasing humidity in range of 2.6%-19.7%, the corresponding  $T_c$  increased from 88 to 92 K (sample S2) and afterwards decreased to 90 K. High T<sub>c</sub> values with a sharp transition range were obtained for all samples, suggesting that YBCO formed in all the films with high oxygen content. Similar trend of  $J_c$  values was also obtained. The  $J_c$  values increased with humidity and reached a peak of 3.3 MA/cm<sup>2</sup> in samples S1 and S2, decreased in samples S3, S4, and S5. The results were different with those obtained by Seok et al. [6] and Araki et al. [7]. We guessed this phenomenon might be caused by different gas atmospheres and firing temperature in firing process. YBCO is layered and current transmits along CuO layer. In the case of the existence of a-axial grains and pores, the transmission path is blocked and  $J_c$ value decreases. Based on the XRD pattern, PF and SEM images, it is possible that the highest  $J_c$  value is due to the existence of pure YBCO, strong biaxial texture, and large grain size with a dense microstructure. Therefore, the optimum humidity in the firing process at 820 °C is around 4.2% in this study.

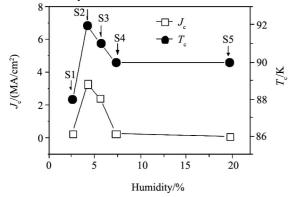


Fig.4 Dependence of critical current density and critical temperature on humidity

### 3 Conclusion

We investigated microstructure and superconducting properties on YBCO films fired at 820 °C in  $N_2$  mixed with  $O_2$  at different humidities (2.6%–19.7%). SEM study showed that all the YBCO films had crack-free surface. Because of incompleted reaction, second phases existed in the film;  $J_c$  and  $T_c$  were lower at the humidity of 2.6%. When the hu-

midity was higher than 4.2%, there were more a-axial-oriented grains and more pores in the films caused by fast reaction; the values of  $J_c$  and  $T_c$  decreased with increasing humidity. YBCO films at the humidity of 4.2% had the best microstructure; and  $T_c$  and  $J_c$  reached 92 K and 3.3 MA/cm<sup>2</sup>, respectively.

### **References:**

- [1] Gupta A, Jagammathan R, Cooper E J, Giess F A, Landman J I, Hussey B W. Superconducting oxide-films with high transition-temperature prepared from metal trifluoroacetate precursors. *Applied Physics Letters*, 1988, 52(24): 2077.
- [2] Goyal A, Norton D P, Budai D J, Paranthaman M, Specht E D, Kroeger D M, Christen D K, He Q, Saffian B, List F A, Lee D F, Martin P M, Klabunde C E, Hatfield E, Sikka V K. High critical current density superconducting tapes by epitaxial deposition of YBa<sub>2</sub>Cu<sub>3</sub>O<sub>7-x</sub> thick films on biaxially textured metals. *Appl. Phys. Lett.*, 1996, 69: 1795.
- [3] Shiohara Y, Yoshizumi M, Izumi T, Yamada Y. Present status and future prospect of coated conductor development and its application in Japan. Supercond. Sci. Technol., 2008, 21: 7.
- [4] Hiroshi Fuji, Tetsuji Honjo, Ryo Teranishi, Yoshitaka Tokunaga, Junko Shibata, Teruo Izumi, Yuh Shiohara, Yasuhiro Iijima, Takashi Saitoh. Processing for long YBCO coated conductors by TFA-MOD process. *Physica C*, 2003, 392-396: 905.
- [5] Gu Hongwei, Yang Jia, Liu Huizhou, Qu Fei, Zhang Hua. Development of coated conductor YBa<sub>2</sub>Cu<sub>3</sub>O<sub>7-x</sub> tapes. *Journal of the Chinese Rare Earth Society* (in Chin.), 2006, **3**(24): 257.
- [6] Seok Hern Jang, Jun Hyung Lim, Kyung Min Yoon, Seung Yi Lee, Kyu Tae Kim, Eui Cheol Park, Jinho Joo, Seung-Boo Jung, Hyoungsub Kim. The Effects of the Humidity and thickness on YBCO film prepared using the TFA-MOD method. *IEEE Transactions on Applied Superconductivity*, 2007, 17(2): 3298.
- [7] Araki Takeshi, Yamagiwa Katsuya, Hirabayashi Izumi. Fabrication of YBa<sub>2</sub>Cu<sub>3</sub>O<sub>7-x</sub> film by metalorganic deposition method using trifluoroacetates and its process conditions. *Cryogenics*, 2001, 41: 675.
- [8] Wang Lianhong, Li Tao, Ding Fazhu, Lv Xudong, Gu Hongwei. Effect of fired temperature of MOD-YBCO thin films on microstructure and superconductivity. *Chinese Journal of Rare Metals*, 2008, 4(32): 459.
- [9] Smith J A, Cima M J, Sonnenberg N. High critical current density thick MOD-derived YBCO films. *IEEE Trans. Appl. Supercond.*, 1999, 9: 1531.
- [10] Gongzález J. Coated Conductors and Chemical Solution Growth of YBCO Films: A Micro-Raman Spectroscopy Study. Spanish: Universitat Autònoma de Barcelona, 2005.