



Article Assessing Effects of van der Waals Corrections on Elasticity of $Mg_3Bi_{2-x}Sb_x$ in DFT Calculations

Qing Peng ^{1,2,3,*}, Xinjie Ma ^{2,4}, Xiaoyu Yang ^{2,5}, Shuai Zhao ^{2,6}, Xiaoze Yuan ² and Xiaojia Chen ^{1,*}

¹ School of Science, Harbin Institute of Technology, Shenzhen 518055, China

- ² The State Key Laboratory of Nonlinear Mechanics, Institute of Mechanics, Chinese Academy of Sciences, Beijing 100190, China; yuanxz@imech.ac.cn (X.Y.)
- ³ Guangdong Aerospace Research Academy, Guangzhou 511458, China
- ⁴ Beijing MaiGao MatCloud Technology Co., Ltd., Beijing 100190, China
- ⁵ Computer Network Information Center, Chinese Academy of Sciences, Beijing 100190, China
- ⁶ Department of Modern Mechanics, University of Science and Technology of China, Hefei 230026, China
- * Correspondence: pengqing@imech.ac.cn (Q.P.); xjchen@hit.edu.cn (X.C.); Tel.: +86-(10)-82544239 (Q.P.)

Abstract: As a promising room-temperature thermoelectric material, the elastic properties of Mg_3Bi_{2-x} Sb_x ($0 \le x \le 2$), in which the role of van der Waals interactions is still elusive, were herein investigated. We assessed the effects of two typical van der Waals corrections on the elasticity of $Mg_3Bi_{2-x}Sb_x$ nanocomposites using first-principles calculations within the frame of density functional theory. The two van der Waals correction methods, PBE-D3 and vdW-DFq, were examined and compared to PBE functionals without van der Waals correction. Interestingly, our findings reveal that the lattice constant of the system shrinks by approximately 1% when the PBE-D3 interaction is included. This leads to significant changes in certain mechanical properties. We conducted a comprehensive assessment of the elastic performance of $Mg_3Bi_{2-x}Sb_x$, including Young's modulus, Poisson's ratio, bulk modulus, etc., for different concentration of Sb in a 40-atom simulation box. The presence or absence of van der Waals corrections does not change the trend of elasticity with respect to the concentration of Sb; instead, it affects the absolute values. Our investigation not only clarifies the influence of van der Waals correction methods on the elasticity of $Mg_3Bi_{2-x}Sb_x$, but could also help inform the material design of room-temperature thermoelectric devices, as well as the development of vdW corrections in DFT calculations.

Keywords: thermoelectric materials; PBE-D3; vdW-DFq; first-principles calculation; Mg₃Bi_{2-x}Sb_x

1. Introduction

The thermoelectric effect is a phenomenon in which a material generates an electric current when exposed to a temperature gradient. Materials with exceptional thermoelectric properties have significant applications in energy conversion processes, such as refrigeration and waste heat harvesting [1,2]. In recent years, there has been a growing interest in investigating the thermoelectric properties of $Mg_3Bi_{2-x}Sb_x$ [3–11], a promising room-temperature thermoelectric material. Notably, $Mg_3Bi_{2-x}Sb_x$ exhibits a remarkable thermoelectric figure of merit, reaching approximately 1.5 when x = 0.5 [12]. This places it in a competitive position when compared to more traditional thermoelectric materials like Bi₂Te₃ [13] and Ag₂Se [14], offering advantages such as cost-effectiveness. Researchers have delved into various aspects of Mg₃Bi_{2-x}Sb_x over the past few years. These investigations have covered various areas, including band topology [15–18], phonon dynamics [19–23], and the topological thermoelectric properties of nodal-line semimetals [22–27]. Notable contributions, such as the work of Kanno [28], have shed light on specific characteristics of $Mg_3Bi_{2-x}Sb_x$. For instance, it has been demonstrated that this material exhibits higher charge carrier mobility and lower thermal conductivity, which can be attributed to its disordered structure.



Citation: Peng, Q.; Ma, X.; Yang, X.; Zhao, S.; Yuan, X.; Chen, X. Assessing Effects of van der Waals Corrections on Elasticity of Mg₃Bi_{2-x}Sb_x in DFT Calculations. *Materials* **2023**, *16*, 6482. https://doi.org/10.3390/ ma16196482

Academic Editor: Nektarios N. Lathiotakis

Received: 9 September 2023 Revised: 23 September 2023 Accepted: 27 September 2023 Published: 29 September 2023



Copyright: © 2023 by the authors. Licensee MDPI, Basel, Switzerland. This article is an open access article distributed under the terms and conditions of the Creative Commons Attribution (CC BY) license (https:// creativecommons.org/licenses/by/ 4.0/).

As a prospective room-temperature high-performance thermoelectric material, it is crucial to investigate its mechanical properties. Despite prior computational investigations into the elastic characteristics of $Mg_3Bi_{2-x}Sb_x$ using first principles, as seen in works like those by Peng et al. [29], the consideration of van der Waals (vdW) correction is noticeably absent although desirable. The interactions due to the fluctuation of nonlocal charge densities are hard to model but crucial in first-principles calculations. To improve the accuracy of our calculations and understand the impact of vdW correction within the system, we conducted a comprehensive comparative study employing both the vdW-DFq [30] and PBE-D3 [31] methods with reference to the impact of non-vdW correction (and thus, PBE). Our analysis revealed intriguing findings: the inclusion of vdW interactions resulted in a reduction in lattice constants, particularly noticeable using the PBE-D3 method, which displayed a more significant decrease of approximately 1%. Importantly, the PBE-D3 calculations demonstrated a closer alignment with experimental data, thereby augmenting their persuasiveness. Our investigation encompassed a thorough exploration of 40-atom systems with varying Sb content. Remarkably, except for the specific point at x = 0.375, neither the PBE-D3 nor the vdW-DFq methods altered the trend of elastic properties in $Mg_3Bi_{2-x}Sb_x$ as the Sb content varied. The changes were solely confined to absolute values, usually within a range of about 10%. This comprehensive analysis not only enhances our understanding of the mechanical behavior of $Mg_3Bi_{2-x}Sb_x$, but also underscores the nuanced yet pivotal role of vdW correction.

2. Materials and Methods

Both Mg₃Bi₂ and Mg₃Sb₂ belong to the trigonal crystal system, with a symmetry that belongs to the space group P3m1. We have plotted all the structures in Figure 1. The primitive unit cell consists of five atoms, as shown in Figure 1a,b for Mg₃Bi₂ and Mg₃Sb₂, respectively. In the case of $Mg_3Bi_{2-x}Sb_x$, the objective is to maintain a constant number of Mg atoms while gradually substituting Bi atoms with Sb atoms. To cover a wide range of concentrations, we expanded the original unit cell to a $2 \times 2 \times 2$ supercell, resulting in a total of 40 atoms. Among these atoms, there are 16 atoms that are either Bi or Sb, with concentrations ranging from 0 to 16 Sb atoms, as shown in Figure 1c–s. The initial structures of these 17 configurations were obtained from LAsou [32,33]. LAsou is an active learning approach that overcomes the exponential-wall problem for the effective structure prediction of chemical-disordered materials. The lowest-energy configuration was chosen as the representative structure for that particular concentration. For the calculation of elastic constants, each representative structure was further optimized to a higher precision. We applied both positive and negative strains to the six independent degrees of freedom in the system, resulting in a total of 12 different configurations. Through first-principles calculations, we determined the internal pressures for these 12 configurations, enabling us to obtain the elastic constants for the entire system.

To obtain the energies and stresses of configurations, we utilized the Vienna Ab initio Simulation Package (VASP) [34–37], a piece of software based on first-principles density functional theory. The Perdew–Burke–Ernzerhof (PBE) [37] exchange-correlation functional was chosen for the calculations. For the 40-atom system calculations, we utilized the Methfessel–Paxton [38] method to generate k-points centered at the gamma point, with a grid setting of $4 \times 4 \times 2$. The energy cutoff for the plane wave basis used in the calculations was 450 eV. During structural optimization, a force convergence criterion of 10^{-3} eV/Å was used, while the electronic convergence criterion was 10^{-6} eV. We adopted Gaussian smearing and the smearing width was 0.02 eV. We used VASPKIT [39] to process the obtained elastic constants tensor, allowing us to extract Young's moduli and Poisson's ratios for different directions [40]. Given the significant number of configurations, we integrated the calculation workflow onto the MatCloud [41] platform for improved efficiency. This cloud-based approach allowed us to efficiently distribute multiple jobs to high-performance computing clusters, optimizing resource utilization for extensive system calculations.

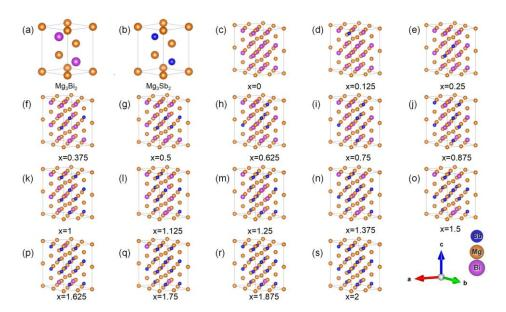


Figure 1. The atomistic structures of $Mg_3Bi_{2-x}Sb_x$: the 5-atom unit cell of (**a**) Mg_3Bi_2 and (**b**) Mg_3Sb_2 , and (**c**-**s**) the 40-atom cells of $Mg_3Bi_{2-x}Sb_x$ for x ranging from 0 to 2 with increments of 0.125.

For vdW corrections, two distinct approaches were utilized: PBE-D3 and vdW-DFq. The PBE-D3 method, which was developed by Grimme et al. [30], is designed to accurately model the vdW dispersion energy-correction term. The incorporation of empirical parameters in density functional theory has been proposed as a means to address its limitations. This approach has shown promising results, especially in the case of systems that involve heavy elements. On the contrary, vdW-DFq correction, as proposed by Peng et al. [31], presents a novel approach for precise density and geometry calculations, with a specific focus on semihard materials. Both of these methods have been effectively integrated into the VASP-5.4.4 software. By manipulating various parameters, we successfully performed a range of calculations using these methodologies. PBE-D3 addresses the limitations of density functional theory by integrating empirical parameters, whereas vdW-DFq prioritizes the precise computation of the density and geometric characteristics of semihard materials.

3. Results

Prior to examining the vdW corrections, we conducted a reference study [29] to compare the effects of precision enhancement on various system parameters without considering vdW correction. This comparison encompasses lattice constants "*a*" (in Å) and "*c*" (in Å), elastic constants C_{11} , C_{33} , C_{44} , and C_{12} , as well as bulk and shear moduli (in GPa). The results of our precision enhancement are shown in red, while the results from previous work are shown in blue, in Figure 2.

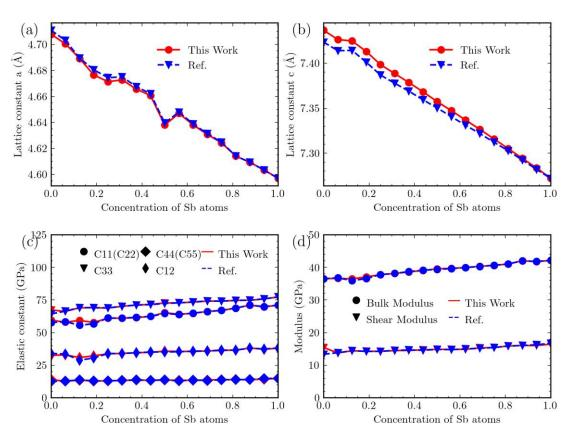
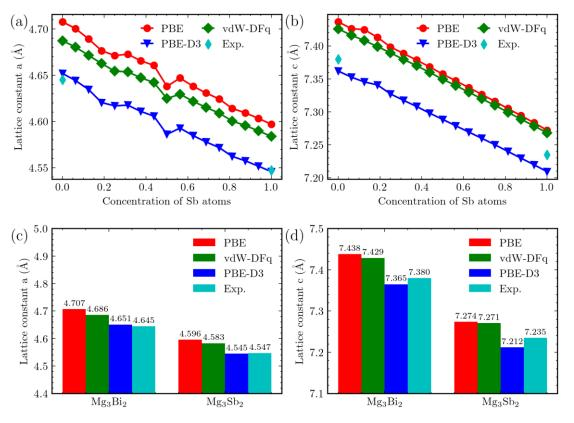


Figure 2. Lattice constants *a* (**a**) and *c* (**b**), elastic constants (**c**), and elastic modulus (**d**) of Mg₃Bi_{2-x}Sb_x as a function of the concentration of Sb atoms, compared with ref. [29]. The red lines denote values from this work and the blue ones represent values from ref. [29].

Upon comparison, it becomes evident that the impact of precision enhancement on lattice constant "a" is not particularly significant. However, for lattice constant "c", especially at lower values of Sb content, the impact is relatively more significant. In contrast, for higher concentrations of Sb, the precision used in previous calculations appears to be sufficient. Regarding elastic constants and moduli, the impact of enhancing precision is usually negligible, except for the Mg₃Bi₂ system, which exhibits more noticeable variations. These comparisons suggest that when performing calculations on Mg₃Bi_{2-x}Sb_x, it may be possible to decrease precision to some extent in systems with higher Sb content in order to improve computational efficiency, while still maintaining acceptable accuracy. Conversely, for systems with lower Sb content, it is advisable to increase precision.

The comparison with previous work [29] indicates that precision adjustments in $Mg_3Bi_{2-x}Sb_x$ calculations can be customized based on the Sb concentration in the system. It is recommended to use higher-precision for systems with lower Sb content to ensure accuracy, while systems with higher Sb content can benefit from reduced precision to improve computational efficiency. Additionally, this study adds credibility to our current efforts involving the inclusion of vdW corrections.

All the calculated configurations of $Mg_3Bi_{2-x}Sb_x$ belong to the trigonal crystal system. Using first-principles calculations, we obtained the optimal structures for each configuration. For the trigonal crystal system, our focus was on lattice constants "*a*" and "*c*". We plotted the lattice constants that vary with different Sb atom content in Figure 3. It is clear from Figure 3 that, regardless of the calculation method used, the lattice constants decrease as the Sb atom content increases. Considering the impact of different functionals, it can be observed that the influence of vdW-DFq on the lattice constants is minimal. For lattice constant "*a*", there is a decrease of approximately 0.4%. The effect on lattice constant "*c*" is negligible. However, PBE-D3 correction has a relatively more noticeable impact. Taking the



Mg₃Bi₂ system as an example, lattice constant "*a*" decreases by 1.3%, while lattice constant "*c*" is affected by 1.1%.

Figure 3. Lattice constants of $Mg_3Bi_{2-x}Sb_x$. The four methods are color-coded: red (PBE), green (vdW-DFq), blue (PBE-D3), and cyan (experimental data [42]). (a) The trend of lattice constant "*a*" with respect to Sb content. (b) Lattice constant "*c*" as a function of Sb content. (c) Comparison of lattice constant "*a*" among different Mg_3Bi_2 and Mg_3Sb_2 structures using various methods. (d) Comparison of lattice constant "*c*" among different Mg_3Bi_2 and Mg_3Sb_2 structures using various methods.

We conducted a comparison between the experimental lattice constants of Mg_3Bi_2 and Mg_3Sb_2 , as illustrated in Figure 3 c,d, respectively. The figure clearly demonstrates a close alignment between the experimental lattice constants and those obtained through the application of the PBE-D3 method. Therefore, this comparison provides robust evidence in favor of employing PBE-D3 correction in calculations related to $Mg_3Bi_{2-x}Sb_x$.

Upon subjecting the system to deformation along its six independent degrees of freedom, we obtained a 6×6 elastic constant tensor. For the trigonal crystal system, the elastic tensor possesses eight independent components, namely, C_{11} , C_{33} , C_{44} , C_{12} , C_{13} , C_{14} , C_{15} , and C_{45} . We have illustrated the variations in Figure 4a,b, depicting the changes in Sb content. Regardless of the adoption of vdW functionals, the values of these components exhibit a linear increase as x changes, except for the points at Sb concentrations of 0.1875 and 0.25 (corresponding to x = 0.375 and x = 0.5). Specifically, for the C_{44} component, the PBE-D3 calculations generally yield higher results than those without vdW corrections, showing an increase of approximately 16%, except for the pure Mg₃Bi₂ state. Comparatively, the results of vdW-DFq exhibit some variation, with values oscillating and differing by approximately 8% from the PBE calculations.

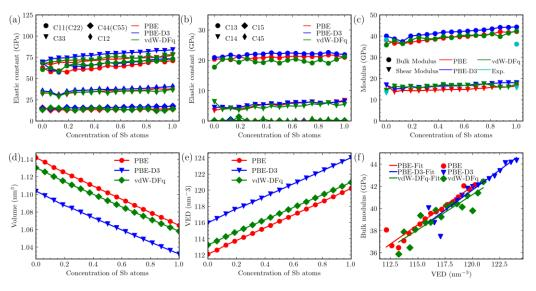


Figure 4. Comparison of elastic constants from different calculation methods: red (PBE), green (vdW-DFq), blue (PBE-D3), cyan (Exp.). (**a**,**b**) Elastic constants, (**c**) bulk modulus and shear modulus, (**d**) volume, (**e**) valence electron density (VED), (**f**) bulk modulus with changing average VED.

For the C_{12} component, it is noticeable that the results from all three methods are quite similar. Comparing the results obtained from vdW-DFq with those obtained using only PBE without considering vdW corrections, there are some variations in the values for different structures within Mg₃Bi_{2-x}Sb_x, with an average change of approximately 2.5%. For PBE-D3, the results for all structures, except for the one at an Sb concentration of 0.1875, are generally larger than those obtained with PBE. The structure at x = 0.375 is about 2.3% smaller than PBE. Overall, there is a numerical difference of about 5.5%.

Concerning the C_{33} component, once again, the results from vdW-DFq and PBE are relatively close, with differences of approximately 2.4%. However, the results obtained with PBE-D3 are, on average, about 8.8% larger than those obtained with PBE. As for the C_{44} component, all methods show a decrease at an Sb concentration of 0.1875, while at other points, they increase with increasing Sb content. In the calculation of this component, the influence of vdW is more significant. Compared to PBE calculations, the results from vdW-DFq are, on average, 8.3% higher, while the results from PBE-D3 are, on average, 16.8% higher. As for the components in Figure 4b, C_{15} and C_{45} are both close to 0 overall, while both C_{13} and C_{14} show an increase with Sb content. The results obtained from various vdW methods differ from those of the PBE method by approximately 6%.

Typically, the bulk modulus is used to describe a material's resistance to compression and expansion in volume, while the shear modulus characterizes its resistance to shearing forces. In the context of crystalline systems, both the bulk and shear moduli exhibit varying degrees of anisotropy. To facilitate the comparative analysis of the variation in bulk and shear moduli for different Sb contents, we adopted the Voigt-Reuss-Hill approximation [43–45] to describe the changes in these moduli. We utilized the following formulas to calculate the bulk modulus and shear modulus:

$$B = \frac{1}{2}(B_V + B_R) G = \frac{1}{2}(G_V + G_R)$$
(1)

where B_V , B_R , G_V , and G_R can be obtained from the following expressions based on the elastic constant and its compliance S, which is often used to describe the compliance of materials and can be calculated by taking the inverse of the elastic tensor:

$$B_V = \frac{1}{9}(C_{11} + C_{22} + C_{33}) + \frac{2}{9}(C_{23} + C_{13} + C_{12})$$

$$B_R = \frac{1}{3(S_{11} + S_{22} + S_{33}) + 6(S_{23} + S_{13} + S_{12})}$$
(2)

$$G_V = \frac{1}{5} [(C_{11} + C_{22} + C_{33}) - (C_{23} + C_{13} + C_{12})] + \frac{3}{5} (C_{44} + C_{55} + C_{66})$$

$$G_R = \frac{1}{12 [(S_{11} + S_{22} + S_{33}) - (S_{23} + S_{13} + S_{12})] + 9((S_{44} + S_{55} + S_{66}))}$$
(3)

This relationship is depicted in Figure 4c. It is evident that with increasing Sb content, except for a few points, both the shear and bulk moduli show an increase. Regarding the influence of vdW corrections on the bulk modulus, the results obtained from the PBE-D3 calculations are generally higher compared to those from vdW-DFq and PBE. Taking Mg₃Sb₂ as an example, the bulk moduli calculated using the three methods are 44.34 GPa (PBE-D3), 42.41 GPa (vdW-DFq), and 42.14 GPa (PBE), respectively. The PBE-D3 results are approximately 5.2% higher than the PBE results. Overall, the bulk moduli obtained using PBE-D3 are approximately 5.5% higher than those obtained without vdW corrections. In comparison, the impact of vdW-DFq is relatively smaller, with numerical differences of approximately 2%.

Concerning the shear modulus, both the PBE-D3 and vdW-DFq results are higher by about 10% compared to the PBE results. However, there are some minor differences in the details. For instance, in the case of PBE-D3, the result at the point where the Sb concentration is 0.1875 is similar to those obtained without vdW corrections. On the other hand, for vdW-DFq, the points at Sb concentrations of 0.9375 and 0.875 (corresponding x = 1.875 and x = 1.75) closely align with the PBE results. This alignment is understandable because the corresponding moduli are derived from the elements of the elastic constants' matrix, and their trends also align with the trends of the elastic constants. For comparison, we have indicated the experimental [46] values for the bulk and shear moduli of Mg₃Bi₂ and Mg₃Sb₂ as cyan dashed points in Figure 4c. It can be observed that, except for the bulk modulus of Mg₃Sb₂, the calculated moduli closely match the experimental values.

We have simultaneously illustrated the trends in volume, bulk modulus, and average valence electron density (VED). VED is defined as the number of valence electrons in a unit volume. These trends are compared for the three methods with respect to the concentration of Sb atoms, as shown in Figure 4. Since the numbers of valence electrons for the elements Mg, Bi, and Sb are 2, 5, and 5, respectively, all 40-atom cell structures of Mg₃Bi_{2-x}Sb_x have the same number of total valence electrons, which is 128. Due to the disparities in lattice constants obtained from different calculation methods, these differences are further magnified at the volume level. The lattice volume decreases as the content of Sb increases. Additionally, when employing the PBE-D3 method for vdW simulations, the volume is approximately 5% smaller than when not using vdW corrections. It is worth noting that VED is different from valence electron concentration (VEC), which is defined as the number of valence electrons in a formula unit [47].

According to the findings of a previous study [29], in the Mg₃Bi_{2-x}Sb_x system, except for the special point at an Sb concentration of 0.25, the bulk modulus demonstrates a linear relationship with the VED. This conclusion is supported by the observations in Figure 4f. However, when improving computational precision, the linear relationship becomes less noticeable when using the vdW-DFq results. In contrast, the results from PBE-D3 still exhibit a linearly increasing trend, although with some deviations at several points for x < 0.5. Such a trend can be understood as follows: a higher valence electron density implies stronger atomic interactions, and consequently, a higher bulk modulus. This ascending trend indicates that we can intentionally adjust the relevant elastic properties of the material by consciously manipulating VED, such as through doping with other elements like Co and Te [28,48].

Furthermore, we employed Jiang's model [49] to investigate the Vickers hardness of the $Mg_3Bi_{2-x}Sb_x$ system. This empirical model establishes a linear relationship between the Vickers hardness and Young's modulus. Utilizing the previously calculated bulk and shear

moduli, we can derive the Young's modulus (E) using the following formula. Subsequently, we can deduce the Vickers hardness (V):

$$E = \frac{9GB}{3B+G}$$

$$V = 0.0608E$$
(4)

We calculated the Young's Modulus and the corresponding Vickers hardness (in HV) for various Sb concentrations in $Mg_3Bi_{2-x}Sb_x$ and graphed the hardness values in Figure 5a. For the Mg_3Sb_2 system, we obtained Young's Modulus values of 43.69 GPa, 47.58 GPa, and 45.82 GPa, using the PBE, PBE-D3, and vdW-DFq methods, respectively. These values are in close agreement with the experimental Young's Modulus of approximately 41 GPa for Mg_3Sb_2 , indicating good consistency between our calculations and experimental data [46].

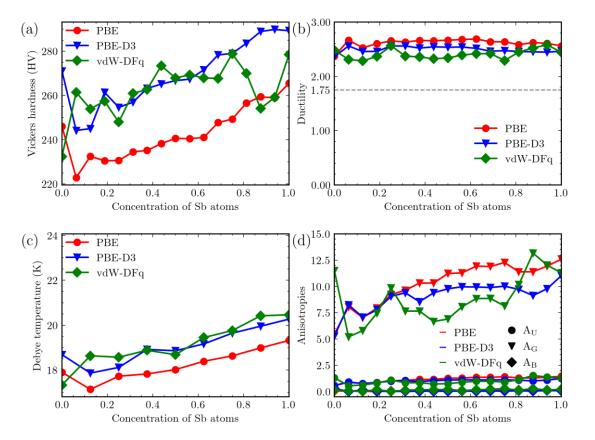


Figure 5. Comparison of (**a**) Vickers hardness, (**b**) ductility, (**c**) Debye temperature and (**d**) anisotropies from the three methods. Red (PBE), green (vdW-DFq), blue (PBE-D3).

As the Sb content increases, the hardness also shows an upward trend. The three calculation methods exhibit slight discrepancies in detail. The overall hardness calculated using the PBE-D3 and vdW-DFq methods is higher than that obtained without considering vdW corrections. However, at the point of Mg₃Bi₂, the results obtained using vdW-DFq are lower than those from PBE, by approximately 5.5%. At Sb concentrations of 0.9375 and 0.875, the vdW-DFq result closely resembles that without vdW, while the PBE-D3 result is significantly higher.

Similarly, the Pugh ratio [50] was employed to evaluate the ductility of the system. The Pugh ratio is derived using a specific formula (B/G), where the symbols B and G in the equation represent the bulk modulus and shear modulus, respectively. The outcomes of this comparison are graphically represented in Figure 5b. Regardless of the computational approach employed, the outcomes exhibit a range between 2 and 3. According to empirical observations, materials that have a Pugh ratio greater than 1.75 are regarded as exhibiting toughness. Consequently, all concentrations within the system under study can be consid-

ered as demonstrating resilience. In contrast, the widely recognized thermoelectric material Bi_2Te_3 exhibits a Pugh ratio of 1.62, suggesting that the $Mg_3Bi_{2-x}Sb_x$ system possesses relatively lower brittleness in comparison.

The Debye temperature [51] is a parameter that represents the highest-frequency lattice vibrations and is commonly employed as an indicator of the strength of interatomic bonding. It can be determined by employing the following formula:

$$\Theta = \frac{h}{k_B} \left(\frac{3q}{4\pi} \frac{N\rho}{M}\right)^{\frac{1}{3}} v_m \tag{5}$$

where h, k_B , and N are the Planck constant, Boltzmann constant, and Avogadro constant, respectively; ρ is the mass density; M is the molecular weight of all the atoms in the supercell; and q is the number of atoms in the unit cell. The average sound velocity (v_m) is defined as a combination of the shear sound velocity (v_s) and the longitudinal sound velocity (v_l):

$$v_m = \left[\frac{1}{3}\left(\frac{2}{v_s^3} + \frac{1}{v_l^3}\right)\right]^{-\frac{1}{3}}$$
(6)

where $v_s = \sqrt{G/\rho}$ and $v_l = \sqrt{\left(B + \frac{3}{4}G\right)/\rho}$, respectively.

The results of the Debye temperature calculations are presented in Figure 5c. Here, it is apparent that the inclusion of PBE-D3 and vdW-DFq increases the Debye temperature compared to cases where vdW is not considered, and the value is roughly 7% higher when PBE-D3 is used. As the content of Sb increases, there is a corresponding increase in the Debye temperature, indicating strengthening of the interatomic bonding within the system. The results obtained using the vdW-DFq method generally align with the trend observed when vdW correction is not considered.

We describe the anisotropy of the system through three indices, A_U , A_G , and A_B , which are obtained using the following formula [52,53]:

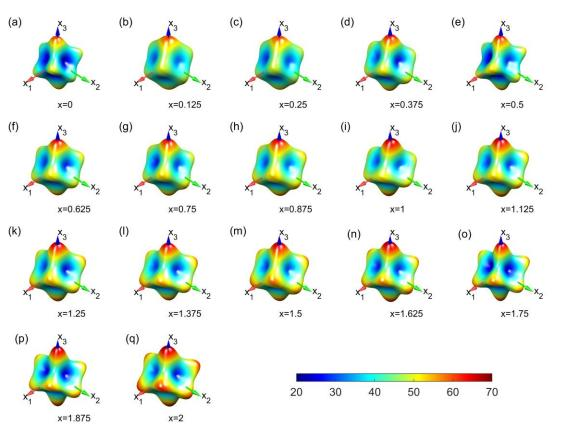
$$A_{U} = \frac{5G_{V}}{G_{R}} + \frac{B_{V}}{B_{R}} - 6$$

$$A_{G} = \frac{G_{V} - G_{R}}{G_{V} + G_{R}} \times 100$$

$$A_{B} = \frac{B_{V} - B_{R}}{B_{V} + B_{R}} \times 100$$
(7)

We have presented the results in Figure 5d, where A_B is observed to be close to 0. This suggests that the system exhibits relatively consistent properties in terms of bulk modulus across different crystallographic directions. This observation is further confirmed by the 3D plot of the bulk modulus. The maximum and minimum values of the bulk modulus in different directions for all systems are within 7 GPa. In contrast, when compared to Bi₂Te₃, which has an A_B value of 1.58, indicating strong anisotropy as it exceeds 1, Mg₃Bi_{2-x}Sb_x exhibits significantly lower anisotropy. In the case of the shear modulus, the systems at various concentrations exhibit noticeable anisotropy due to the relatively large values of A_G . This anisotropy increases with higher Sb content. From the perspective of the A_U parameter, Mg₃Bi_{2-x}Sb_x exhibits significant directionality when compared to other alloys such as Zr_5Sn_3X (X = B, Nb, and Sn), where their A_U values are all within 0.5. Except for Mg₃Bi₂, all other Sb content. When considering the A_U parameter, the use of vdW introduces some bias in the results, but it does not affect the overall trend with increasing Sb content.

To enhance our understanding of the mechanical anisotropy of $Mg_3Bi_{2-x}Sb_x$, we employed VASPKIT to extract Young's moduli for different crystallographic orientations. We then visualized these data as 3D surface plots, where the distance from the origin to each point on the surface represents the Young's modulus in the corresponding direction. Furthermore, to visualize the magnitude of Young's modulus more conveniently, we used different colors on the surface to represent different values of Young's modulus. In Figure 6,



we present the Young's modulus for different Sb concentrations, obtained via the vdW-DFq calculation method.

Figure 6. Three-dimensional Young's modulus distribution of $Mg_3Bi_{2-x}Sb_x$ ($0 \le x \le 2$) at various x of Sb contents (**a**–**q**) from the vdW-DFq calculations. Direction-dependent Young's modulus for every potency of Sb at an interval of 0.125, ranging from 0 to 2. The color bar shows the rage of Young's modulus with unit of GPa.

It is evident that, for all concentrations, the maximum Young's modulus is obtained along the x_3 direction, which corresponds to the lattice vector "*c*" within the crystal cell. All surfaces for the systems take the form of a hexahedron (a six-faced figure), with the degree of concavity varying at different concentrations, reflecting differences in anisotropy. Within the x_1-x_2 plane, the edges of these hexahedra are visible. In these materials, the Young's modulus is relatively high. The manifestation of this characteristic is primarily due to the occupation of Mg²⁺ ions at the symmetric positions 3 m and -3 m within the unit cell. As the Sb content increases, it can be observed that the surface expands significantly. This also implies that the Young's modulus is increasing in all directions. As mentioned earlier, this is related to the enhanced atomic interactions resulting from the addition of Sb atoms.

We examined the Young's modulus in the x_3 direction using the three calculation methods. The results are displayed in Figure 7a. In all other cases, the Young's modulus in the x_3 direction ranges from 55 GPa to 75 GPa. When vdW corrections are taken into account, the Young's modulus in the x_3 direction shows a linear increase with increasing Sb content. However, for the vdW-DFq calculations, this linear trend deviates somewhat. Nevertheless, the values obtained with vdW-DFq are relatively close to those obtained without vdW corrections. (a)

Young's modulus (GPa)

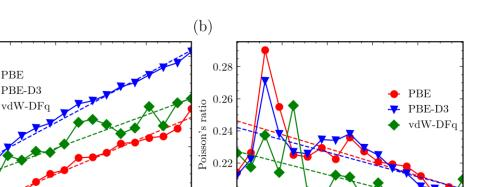
75

70

65

60

0.0






Figure 7. Young's modulus and Poisson's ratio from the three methods: red (PBE), green (vdW-DFq), blue (PBE-D3). (a) Trends in Young's Modulus in x_3 direction as function of Sb atom concentration. (b) Variation in Poisson's ratio in the x_3 direction with changing Sb concentration.

Considering the influence of vdW corrections, the Young's modulus was generally higher than when these vdW corrections were not considered. This aligns with expectations because both an increase in Sb content and the inclusion of vdW corrections lead to a reduction in lattice constants. This reduction results in closer atomic distances and stronger interatomic interactions, which consequently yield higher Young's moduli.

When a material is subjected to deformation in one direction, it also undergoes strain in the transverse directions in general. This phenomenon is known as the Poisson effect. Poisson's ratio is used to measure this effect and is defined as the ratio of transverse strain to longitudinal strain. Poisson's ratio reflects a material's hardness to some extent. Similar to Young's modulus, Poisson's ratio of Mg₃Bi_{2-x}Sb_x also exhibits significant anisotropy.

To better visualize this anisotropy, we created 3D plots of the Poisson's ratio for various Sb concentrations, as shown in Figure 8. These results are based on calculations with vdW-DFq for the vdW corrections. Unlike Young's modulus, Poisson's ratio displays irregularities, with values ranging from -0.1 to 0.8 in different directions. In certain directions, Poisson's ratio approaches zero or even becomes negative. This indicates that stretching in these directions does not result in transverse contraction, which is a phenomenon that is less commonly observed in traditional alloys.

Similarly, to compare the influence of vdW corrections, we examined Poisson's ratio in the x_3 direction, as depicted in Figure 7b. With few exceptions, the Poisson's ratio in the x_3 direction of Mg₃Bi_{2-x}Sb_x decreases linearly with increasing Sb content. With the inclusion of vdW effects, for the PBE-D3 method, the Poisson's ratio results are relatively close to those without vdW. In contrast, for the vdW-DFq method, the results are slightly lower than those without vdW, but its linear trend of decreasing with increasing Sb content is more pronounced.

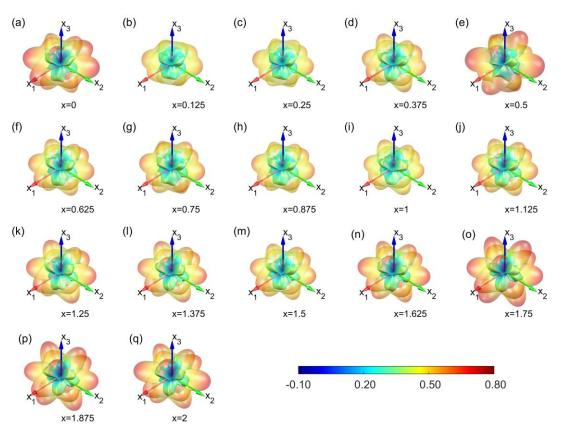


Figure 8. Poisson's ratio distribution of $Mg_3Bi_{2-x}Sb_x$ ($0 \le x \le 2$) at various Sb contents. (**a**-**q**) Direction-dependent Poisson's ratio at different Sb contents of *x*, ranging from 0 to 2, calculated via vdW-DFq. Outer surface denotes the maximum Poisson's ratio and inner surface is the contrary.

4. Conclusions

A systematic investigation was conducted into the mechanical properties of the roomtemperature thermoelectric material $Mg_3Bi_{2-x}Sb_x$ ($0 \le x \le 2$) through the utilization of first-principles calculations within the frame of density functional theory. By conducting a comparative analysis of the impacts of distinct vdW corrections, we have provided a comprehensive understanding of the computational performance of these three methods and their outcomes. The influence of precision is contingent upon the concentration of Sb atoms. Higher-precision calculations have a negligible impact on the final optimized lattice constants, and this impact diminishes as the concentration of Sb increases. Additionally, in the context of elastic constants and elasticity, it was found that higher precision has minimal impact, except for the Mg_3Bi_2 system.

We conducted a comprehensive assessment of the influence of vdW corrections on the elasticity of the Mg₃Bi_{2-x}Sb_x ($0 \le x \le 2$) nanocomposites. We employed both the PBE-D3 and vdW-DFq methodologies for nonlocal vdW corrections. The PBE-D3 method has a discernible effect of approximately 1% on lattice constants. In terms of other properties, such as elastic constant and bulk modulus, the influence of this method is generally within a range of 10%, except for a few outliers. The vdW-DFq method has a limited influence. Furthermore, the inclusion of vdW interactions does not significantly alter the patterns observed in various properties as the concentration of Sb vary, except for a few anomalous data points. In the case of lattice constants, the results obtained using the PBE-D3 method are closer to the experimental values.

Our results suggest the necessity of employing the PBE-D3 method to consider vdW corrections for more accurate prediction of the properties of $Mg_3Bi_{2-x}Sb_x$ by means of density functional theory calculations. This assessment might be helpful in the further

development of vdW corrections and the material design of room-temperature thermoelectric materials.

Author Contributions: Q.P. conceived the project; X.M., S.Z. and Q.P. performed the first-principlebased calculation and analysis. All authors analyzed the data, discussed the results, wrote the draft, and reviewed and edited the manuscript. All authors have read and agreed to the published version of the manuscript.

Funding: The authors are grateful for the financial support from the Shenzhen Science and Technology Program (Grant No. KQTD20200820113045081), High-level Innovation Research Institute Program of Guangdong Province (Grant No. 2020B0909010003), and the Institute of Mechanics, Chinese Academy of Sciences (Grant No. E1Z1011001).

Institutional Review Board Statement: Not applicable.

Informed Consent Statement: Not applicable.

Data Availability Statement: Not applicable.

Acknowledgments: The main numerical calculations in this study were carried out using the Mat-Cloud computational infrastructure for high-throughput material simulation.

Conflicts of Interest: The authors declare no conflict of interest.

References

- 1. Disalvo, F.J. Thermoelectric cooling and power generation. *Science* **1999**, *285*, 703–706. [CrossRef] [PubMed]
- Bell, L.E. Cooling, heating, generating power, and recovering waste heat with thermoelectric systems. *Science* 2008, 321, 1457–1461. [CrossRef] [PubMed]
- 3. Zhang, F.; Chen, C.; Yao, H.; Bai, F.; Yin, L.; Li, X.; Li, S.; Xue, W.; Wang, Y.; Cao, F.; et al. High-Performance N-type Mg₃Sb₂ towards Thermoelectric Application near Room Temperature. *Adv. Funct. Mater.* **2020**, *30*, 1906143. [CrossRef]
- 4. Imasato, K.; Kang, S.D.; Ohno, S.; Snyder, G.J. Band engineering in Mg₃Sb₂ by alloying with Mg₃Bi₂ for enhanced thermoelectric performance. *Mater. Horiz.* **2018**, *5*, 59–64. [CrossRef]
- 5. Shi, X.; Sun, C.; Bu, Z.; Zhang, X.; Wu, Y.; Lin, S.; Li, W.; Faghaninia, A.; Jain, A.; Pei, Y. Revelation of Inherently High Mobility Enables Mg₃Sb₂ as a Sustainable Alternative to n-Bi₂Te₃ Thermoelectrics. *Adv. Sci.* **2019**, *6*, 1802286. [CrossRef]
- 6. Zhang, J.; Song, L.; Pedersen, S.H.; Yin, H.; Hung, L.T.; Iversen, B.B. Discovery of high-performance low-cost n-type Mg₃Sb₂-based thermoelectric materials with multi-valley conduction bands. *Nat. Commun.* **2017**, *8*, 13901. [CrossRef]
- Imasato, K.; Kang, S.D.; Snyder, G.J. Exceptional thermoelectric performance in Mg₃Sb_{0.6}Bi_{1.4} for low-grade waste heat recovery. *Energy Environ. Sci.* 2019, 12, 965–971. [CrossRef]
- Imasato, K.; Wood, M.; Kuo, J.J.; Snyder, G.J. Improved stability and high thermoelectric performance through cation site doping in n-type La-doped Mg₃Sb_{1.5}Bi_{0.5}. J. Mater. Chem. A 2018, 6, 19941–19946. [CrossRef]
- 9. Wood, M.; Kuo, J.J.; Imasato, K.; Snyder, G.J. Improvement of Low-Temperature zT in a Mg₃Sb₂–Mg₃Bi₂ Solid Solution via Mg-Vapor Annealing. *Adv. Mater.* **2019**, *31*, 1902337. [CrossRef]
- 10. Zhang, J.; Song, L.; Iversen, B.B. Insights into the design of thermoelectric Mg₃Sb₂ and its analogs by combining theory and experiment. *Npj Comput. Mater.* **2019**, *5*, 76. [CrossRef]
- Pan, Y.; Yao, M.; Hong, X.; Zhu, Y.; Zhu, Y.; Fan, F.; Imasato, K.; He, Y.; Hess, C.; Fink, J.; et al. Mg₃(Bi,Sb)₂single crystals towards high thermoelectric performance. *Energy Environ. Sci.* 2020, *13*, 1717–1724. [CrossRef]
- Tamaki, H.; Sato, H.K.; Kanno, T. Isotropic Conduction Network and Defect Chemistry in Mg₃+δSb₂-Based Layered Zintl Compounds with High Thermoelectric Performance. *Adv. Mater.* 2016, *28*, 10182–10187. [CrossRef] [PubMed]
- Ao, D.W.; Liu, W.; di Chen, Y.X.; Wei, M.; Jabar, B.; Li, F.; Shi, X.L.; Zheng, Z.H.; Liang, G.X.; Zhang, X.H.; et al. Novel Thermal Diffusion Temperature Engineering Leading to High Thermoelectric Performance in Bi₂Te₃-Based Flexible Thin-Films. *Adv. Sci.* 2022, 9, 2103547. [CrossRef]
- 14. Yang, Q.; Yang, S.; Qiu, P.; Peng, L.; Wei, T.-R.; Zhang, Z.; Shi, X.; Chen, L. Flexible thermoelectrics based on ductile semiconductors. *Science* 2022, 377, 854–858. [CrossRef] [PubMed]
- Yu, R.; Fang, Z.; Dai, X.; Weng, H. Topological nodal line semimetals predicted from first-principles calculations. *Front. Phys.* 2017, 12, 1–14. [CrossRef]
- 16. Teshome, T.; Datta, A. Topological Phase Transition in Mg₃Sb₂ Assisted by Strain. ACS Omega 2019, 4, 8701–8706. [CrossRef]
- 17. Li, S.; Yu, Z.M.; Liu, Y.; Guan, S.; Wang, S.S.; Zhang, X.; Yao, Y.; Yang, S.A. Type-II nodal loops: Theory and material realization. *Phys. Rev. B* 2017, *96*, 081106. [CrossRef]
- Chen, W.; Lu, H.Z.; Zilberberg, O. Weak localization and antilocalization in nodal-line semimetals: Dimensionality and topological effects. *Phys. Rev. Lett.* 2019, 122, 196603. [CrossRef]
- 19. Zhu, Y.; Liu, J.; Wei, B.; Xu, S.; Song, Y.; Wang, X.; Xia, T.-L.; Chen, J.; Snyder, G.J.; Hong, J. Giant phonon anharmonicity driven by the asymmetric lone pairs in Mg₃Bi₂. *Mater. Today Phys.* **2022**, *27*, 100791. [CrossRef]

- Xin, J.; Li, G.; Auffermann, G.; Borrmann, H.; Schnelle, W.; Gooth, J.; Zhao, X.; Zhu, T.; Felser, C.; Fu, C. Growth and transport properties of Mg₃X₂ (X = Sb, Bi) single crystals. *Mater. Today Phys.* 2018, *7*, 61–68. [CrossRef]
- Agne, M.T.; Imasato, K.; Anand, S.; Lee, K.; Bux, S.K.; Zevalkink, A.; ERettie, A.J.; Young Chung, D.; Kanatzidis, M.G.; Jeffrey Snyder, G. Heat capacity of Mg₃Sb₂, Mg₃Bi₂, and their alloys at high temperature. *Mater. Today Phys.* 2018, 6, 83–88. [CrossRef]
- Ding, J.; Lanigan-Atkins, T.; Calderón-Cueva, M.; Banerjee, A.; Abernathy, D.L.; Said, A.; Zevalkink, A.; Delaire, O. Soft anharmonic phonons and ultralow thermal conductivity in Mg₃ (Sb, Bi)₂ thermoelectrics. *Sci. Adv.* 2021, 7, eabg1449. [CrossRef] [PubMed]
- 23. Peng, W.; Petretto, G.; Rignanese, G.M.; Hautier, G.; Zevalkink, A. An Unlikely Route to Low Lattice Thermal Conductivity: Small Atoms in a Simple Layered Structure. *Joule* **2018**, *2*, 1879–1893. [CrossRef]
- 24. Gooth, J.; Schierning, G.; Felser, C.; Nielsch, K. Quantum materials for thermoelectricity. MRS Bull. 2018, 43, 187–192. [CrossRef]
- 25. Li, M.; Chen, G. Thermal transport for probing quantum materials. MRS Bull. 2020, 45, 348–356. [CrossRef]
- 26. Barati, S.; Abedinpour, S.H. Thermoelectric response of nodal-line semimetals: Probing the Fermi surface topology. *Phys. Rev. B* **2020**, *102*, 125139. [CrossRef]
- 27. Hosoi, M.; Tateishi, I.; Matsuura, H.; Ogata, M. Thin Films of Topological Nodal Line Semimetals as a Candidate for Efficient Thermoelectric Converters. *Phys. Rev. B* 2022, *105*, 085406. [CrossRef]
- Kanno, T.; Tamaki, H.; Yoshiya, M.; Uchiyama, H.; Maki, S.; Takata, M.; Miyazaki, Y. High-Density Frenkel Defects as Origin of N-Type Thermoelectric Performance and Low Thermal Conductivity in Mg3Sb2-Based Materials. *Adv. Funct. Mater.* 2021, 31, 2008469. [CrossRef]
- 29. Peng, Q.; Zhao, S.; Yuan, X.; Chen, X.J. Elasticity of Mg₃Bi₂-xSbx. Materials 2022, 15, 7161. [CrossRef]
- 30. Peng, Q.; Wang, G.; Liu, G.R.; De, S. Van der Waals density functional theory vdW-DFq for semihard materials. *Crystals* **2019**, *9*, 243. [CrossRef]
- Grimme, S.; Antony, J.; Ehrlich, S.; Krieg, H. A consistent and accurate ab initio parametrization of density functional dispersion correction (DFT-D) for the 94 elements H-Pu. J. Chem. Phys. 2010, 132, 154104. [CrossRef]
- 32. Yuan, X.; Zhou, Y.; Peng, Q.; Yang, Y.; Li, Y.; Wen, X. Active learning to overcome exponential-wall problem for effective structure prediction of chemical-disordered materials. *NPJ Comput. Mater.* **2023**, *9*, 12. [CrossRef]
- Peng, Q.; Yuan, X.; Zhao, S.; Zhou, Y.; Wen, X.; Chen, X.J. Active-learning search for unitcell structures: A case study on Mg₃Bi₂-xSbx. *Comput. Mater. Sci.* 2023, 226, 112260. [CrossRef]
- 34. Kohn, W.; Sham, L.J. Self-Consistent Equations Including Exchange and Correlation Effects*. *Phys. Rev.* **1965**, *140*, A1133. [CrossRef]
- 35. Kresse, G.; Furthmiiller, B.J. Efficiency of ab-initio total energy calculations for metals and semiconductors using a plane-wave basis set. *Comput. Mater. Sci.* **1996**, *6*, 15–50. [CrossRef]
- 36. Blochl, P.E. Projector augmented-wave method. Phys. Rev. B 1994, 50, 24. [CrossRef]
- Perdew, J.P.; Burke, K.; Ernzerhof, M. Generalized Gradient Approximation Made Simple. *Phys. Rev. Lett.* 1996, 77, 3865. [CrossRef]
- 38. Monkhorst, H.J.; Pack, J.D. Special points for Brillonin-zone integrations. Phys. Rev. B 1976, 13, 5188. [CrossRef]
- 39. Wang, V.; Xu, N.; Liu, J.C.; Tang, G.; Geng, W.T. VASPKIT: A user-friendly interface facilitating high-throughput computing and analysis using VASP code. *Comput. Phys. Commun.* **2021**, *267*, 108033. [CrossRef]
- 40. Marmier, A.; Lethbridge, Z.A.D.; Walton, R.I.; Smith, C.W.; Parker, S.C.; Evans, K.E. ElAM: A computer program for the analysis and representation of anisotropic elastic properties. *Comput. Phys. Commun.* **2010**, *181*, 2102–2115. [CrossRef]
- 41. Yang, X.; Wang, Z.; Zhao, X.; Song, J.; Zhang, M.; Liu, H. MatCloud: A high-throughput computational infrastructure for integrated management of materials simulation, data and resources. *Comput. Mater. Sci.* **2018**, 146, 319–333. [CrossRef]
- Zhou, D.W.; Liu, J.S.; Xu, S.H.; Peng, P. Thermal stability and elastic properties of Mg₃Sb₂ and Mg₃Bi₂ phases from first-principles calculations. *Phys. B Condens. Matter* 2010, 405, 2863–2868. [CrossRef]
- Reuß, A. Berechnung der fließgrenze von mischkristallen auf grund der plastizitätsbedingung für einkristalle. ZAMM-J. Appl. Math. Mech./Z. Für Angew. Math. Mech. 1929, 9, 49–58. [CrossRef]
- 44. Hill, R. The elastic behaviour of a crystalline aggregate. Proc. Phys. Soc. Sect. A 1952, 65, 349. [CrossRef]
- 45. Voigt, W. Lehrbuch der Kristallphysik; Teubner: Leipzig, Germany, 1908.
- 46. Isotta, E.; Peng, W.; Balodhi, A.; Zevalkink, A. Elastic Moduli: A Tool for Understanding Chemical Bonding and Thermal Transport in Thermoelectric Materials. *Angew. Chem. Int. Ed.* **2023**, *62*, e202213649. [CrossRef]
- Balasubramanian, K.; Khare, S.V.; Gall, D. Valence electron concentration as an indicator for mechanical properties in rocksalt structure nitrides, carbides and carbonitrides. *Acta Mater.* 2018, 152, 175–185. [CrossRef]
- Chen, Y.; Wang, C.; Ma, Z.; Li, L.; Li, S.; Wang, J. Improved thermoelectric performance of n-type Mg₃Sb₂–Mg₃Bi₂ alloy with Co element doping. *Curr. Appl. Phys.* 2021, 21, 25–30. [CrossRef]
- Jiang, X.; Zhao, J.; Wu, A.; Bai, Y.; Jiang, X. Mechanical and electronic properties of B12-based ternary crystals of orthorhombic phase. J. Phys. Condens. Matter 2010, 22, 315503. [CrossRef]
- Pugh, S. Relations between the elastic moduli and the plastic properties of polycrystalline pure metals. Lond. Edinb. Dublin Philos. Mag. J. Sci. 1954, 45, 823–843. [CrossRef]
- 51. Anderson, O.L. A simplified method for calculating the Debye temperature from elastic constants. *J. Phys. Chem. Solids Pergamon Press.* **1963**, *24*, 909–917. [CrossRef]

- 52. Ravindran, P.; Fast, L.; Korzhavyi, P.A.; Johansson, B.; Wills, J.; Eriksson, O. Density functional theory for calculation of elastic properties of orthorhombic crystals: Application to TiSi₂. *J. Appl. Phys.* **1998**, *84*, 4891–4904. [CrossRef]
- 53. Chen, H.; Cao, Y.; Liu, K.; Tao, X.; Zhou, Y.; Ouyang, Y.; Gao, F.; Du, Y.; Peng, Q. Stability and physical properties tuning via interstitials chemical engineering of Zr₅Sn₃: A first-principles study. *J. Mater. Sci.* **2019**, *54*, 10284–10296. [CrossRef]

Disclaimer/Publisher's Note: The statements, opinions and data contained in all publications are solely those of the individual author(s) and contributor(s) and not of MDPI and/or the editor(s). MDPI and/or the editor(s) disclaim responsibility for any injury to people or property resulting from any ideas, methods, instructions or products referred to in the content.